

### The list below shows the number of different drinks a grocery store sold in a day.

Punch	Punch	Water	Water
Milk	Milk	Water	Milk
Punch	Punch	Milk	Punch
Punch	Milk		

- 1) Did they sell less Water or less Punch?
- 2) Organize the list of drinks sold into a chart.

Punch	Water	Milk

- 3) Did they sell more Punch or more Water?
- 4) Which drink sold the most?
- 5) Which drink sold the least?

#### The list below shows students favorite colors.

Red	Yellow	Yellow	Yellow
Yellow	Green	Red	Yellow
Yellow	Red	Red	Red
Yellow	Red		

- 6) Which color did the least students like?
- 7) Did more students like Green or Red?
- 8) Did less students like Red or Green?
- 9) Organize the list of favorite colors into a chart.

Green	Red	Yellow

**10**) Which color did the most students like?

A	n	t	w	o	r	t.	e	n
_		·	**	v		·	·	

- 1.
- 2
- 3. \_\_\_\_\_
- 4. \_\_\_\_\_
- 5. \_\_\_\_\_
- 6. \_\_\_\_\_
- 7. \_\_\_\_\_
- 8.
- 9. \_\_\_\_\_
- 10. \_\_\_\_\_

### The list below shows the number of different drinks a grocery store sold in a day.

Punch	Punch	Water	Water
Milk	Milk	Water	Milk
Punch	Punch	Milk	Punch
Punch	Milk		

- 1) Did they sell less Water or less Punch?
- Organize the list of drinks sold into a chart.

Punch	Water	Milk
6	3	5

- Did they sell more Punch or more Water?
- Which drink sold the most?
- 5) Which drink sold the least?

#### The list below shows students favorite colors.

Red	Yellow	Yellow	Yellow
Yellow	Green	Red	Yellow
Yellow	Red	Red	Red
Yellow	Red		

- 6) Which color did the least students like?
- Did more students like Green or Red?
- Did less students like Red or Green?
- Organize the list of favorite colors into a chart.

Green	Red	Yellow		
1	6	7		

Which color did the most students like?

- Water
- **Punch**
- Punch
- Water
- Green
- Red
- Green
- Yellow



The list below shows the different pets in a pet store.

Cat	Dog	Fish	Fish
Fish	Fish	Dog	Dog
Fish	Dog	Dog	Dog

1) Organize the list of pets into a chart.

Cat	Dog	Fish

- 2) Which pet was there the least of?
- 3) Which pet was there the most of?
- 4) Were there less Dog or Cat?
- 5) Were there more Cat or Dog?

The list below shows the different items students brought to a party.

Drinks	Food	Drinks	Plates
Drinks	Plates	Drinks	Plates
Plates	Food	Drinks	Food
Drinks			

- 6) Did more students bring Drinks or Food?
- 7) Which item did the least students bring?
- 8) Organize the list of items into a chart.

Drinks	Food	Plates

- 9) Did less students bring Food or Drinks?
- **10**) Which item did the most students bring?

A	n	t	w	o	r	t	e	n
4		·	**	v	_	·	·	44

- 1. \_\_\_\_\_ \_\_\_\_
- 2
- 3. \_\_\_\_\_
- 4. \_\_\_\_\_
- 5. \_\_\_\_\_
- 6. \_\_\_\_\_
- 7. \_\_\_\_\_
- 8. \_\_\_\_\_ \_\_\_
- 9. \_\_\_\_\_
- 10. \_\_\_\_\_

# The list below shows the different pets in a pet store.

Cat	Dog	Fish	Fish
Fish	Fish	Dog	Dog
Fish	Dog	Dog	Dog

1) Organize the list of pets into a chart.

Cat	Dog	Fish
1	6	5

- 2) Which pet was there the least of?
- 3) Which pet was there the most of?
- 4) Were there less Dog or Cat?
- 5) Were there more Cat or Dog?

#### The list below shows the different items students brought to a party.

Drinks	Food	Drinks	Plates
Drinks	Plates	Drinks	Plates
Plates	Food	Drinks	Food
Drinks			

- **6)** Did more students bring Drinks or Food?
- 7) Which item did the least students bring?
- 8) Organize the list of items into a chart.

Drinks	Food	Plates
6	3	4

- 9) Did less students bring Food or Drinks?
- **10**) Which item did the most students bring?

# Antworten

- 1 6 5
- <sub>2.</sub> Cat
- $\mathbf{Dog}$
- 4. Cat
- $\mathbf{Dog}$
- Drinks
- $\mathbf{Food}$
- 8. 6 3 4
- Food
- 10 Drinks



The list below shows the different color roses in a garden.

White	White	Pink	Pink
Pink	Yellow	Pink	White
Pink			

Organize the list of rose colors into a chart. 1)

Yellow	White	Pink

- Were there more Yellow roses or White roses?
- 3) Which color rose was there the least of?
- Were there less White roses or Yellow roses?
- Which color rose was there the most of?

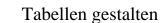
The list below shows the different items students brought to a party.

Food	Plates	Drinks	Drinks
Food	Drinks	Plates	Plates
Food	Drinks	Plates	Plates
Food	Food	Plates	

- **6)** Did more students bring Drinks or Food?
- 7) Did less students bring Food or Drinks?
- 8) Which item did the most students bring?
- 9) Which item did the least students bring?
- Organize the list of items into a chart.

Drinks	Food	Plates

Α	n	t	w	0	r	t	e	n



## The list below shows the different color roses in a garden.

White	White	Pink	Pink
Pink	Yellow	Pink	White
Pink			

1) Organize the list of rose colors into a chart.

Yellow	White	Pink
1	3	5

- 2) Were there more Yellow roses or White roses?
- 3) Which color rose was there the least of?
- 4) Were there less White roses or Yellow roses?
- 5) Which color rose was there the most of?

#### The list below shows the different items students brought to a party.

		Drinks	
Food	Drinks	Plates	Plates
Food	Drinks	Plates	Plates
Food	Food	Plates	

- 6) Did more students bring Drinks or Food?
- 7) Did less students bring Food or Drinks?
- 8) Which item did the most students bring?
- 9) Which item did the least students bring?
- **10**) Organize the list of items into a chart.

Drinks	Food	Plates
4	5	6

- 1 3 5
- **White**
- Yellow
- 4. Yellow
- Fink
- 6. **Food**
- 7. **Drinks**
- **Plates**
- o Drinks
- 0 4 5 6



The list below shows the different color roses in a garden.

Red	Red	Red	White
White	White	Yellow	Red
White	White	Red	Red
White	Yellow	White	

- 1) Were there more Red roses or Yellow roses?
- Which color rose was there the least of?
- Which color rose was there the most of?
- Organize the list of rose colors into a chart.

Red	Yellow	White

5) Were there less Yellow roses or Red roses?

## The list below shows the different pets in a pet store.

Cat	Fish	Fish	Cat
Fish	Gerbil	Gerbil	Gerbil
Gerbil	Cat	Fish	Fish
Fish			

- **6)** Which pet was there the most of?
- 7) Which pet was there the least of?
- Organize the list of pets into a chart.

Cat	Gerbil	Fish

- 9) Were there more Cat or Gerbil?
- **10**) Were there less Gerbil or Cat?

1-10 | 90 | 80 |

# The list below shows the different color roses in a garden.

The list below shows the uniterent co				
Red	Red	Red	White	
White	White	Yellow	Red	
White	White	Red	Red	
White	Yellow	White		

- 1) Were there more Red roses or Yellow roses?
- 2) Which color rose was there the least of?
- 3) Which color rose was there the most of?
- 4) Organize the list of rose colors into a chart.

Red	Yellow	White
6	2	7

5) Were there less Yellow roses or Red roses?

## The list below shows the different pets in a pet store.

Cat	Fish	Fish	Cat
Fish	Gerbil	Gerbil	Gerbil
Gerbil	Cat	Fish	Fish
Fish			

- **6)** Which pet was there the most of?
- 7) Which pet was there the least of?
- 8) Organize the list of pets into a chart.

Cat	Gerbil	Fish
3	4	6

- 9) Were there more Cat or Gerbil?
- **10**) Were there less Gerbil or Cat?

- Red
- <sub>2</sub> Yellow
- White
- . <u>6</u> <u>2</u> <u>7</u>
- 5 Yellow
- 5. **Fish**
- Cat
- . 3 4 6
- Gerbil
- Cat



The list below shows students favorite colors.

Brown	Yellow	Yellow	Brown
Brown	Orange		

- 1) Which color did the least students like?
- 2) Which color did the most students like?
- 3) Did less students like Yellow or Brown?
- 4) Organize the list of favorite colors into a chart.

Brown	Yellow	Orange

5) Did more students like Brown or Yellow?

#### The list below shows the different pets in a pet store.

Fish	Fish	Cat	Cat
Fish	Cat	Dog	Fish
Fish	Fish		

- **6)** Which pet was there the most of?
- 7) Which pet was there the least of?
- 8) Were there less Dog or Cat?
- 9) Organize the list of pets into a chart.

Cat	Dog	Fish

**10**) Were there more Cat or Dog?

- 1. \_\_\_\_\_
- 2
- 3. \_\_\_\_\_
- 4. \_\_\_\_\_
- 5. \_\_\_\_\_
- 6. \_\_\_\_\_
- 7. \_\_\_\_\_
- 9. \_\_\_\_\_
- 10. \_\_\_\_\_

#### The list below shows students favorite colors.

Brown	Yellow	Yellow	Brown
Brown	Orange		

- 1) Which color did the least students like?
- 2) Which color did the most students like?
- 3) Did less students like Yellow or Brown?
- 4) Organize the list of favorite colors into a chart.

Brown	Yellow	Orange
3	2	1

5) Did more students like Brown or Yellow?

#### The list below shows the different pets in a pet store.

Fish	Fish	Cat	Cat
Fish	Cat	Dog	Fish
Fish	Fish		

- **6)** Which pet was there the most of?
- 7) Which pet was there the least of?
- 8) Were there less Dog or Cat?
- 9) Organize the list of pets into a chart.

Cat	Dog	Fish
3	1	6

**10**) Were there more Cat or Dog?

# Antworten

**Orange** 

**Brown** 

**Yellow** 

**Brown** 

Fish

Dog

Dog

Cat

50 40 30 20

60



### The list below shows the number of different drinks a grocery store sold in a day.

Punch	Water	Soda	Punch
Punch	Punch	Water	Punch
	Punch		

1) Organize the list of drinks sold into a chart.

Punch	Soda	Water

- 2) Did they sell more Punch or more Soda?
- 3) Which drink sold the least?
- 4) Which drink sold the most?
- 5) Did they sell less Soda or less Punch?

#### The list below shows the different color roses in a garden.

Pink	Yellow	White	White
Yellow	Pink	Yellow	Yellow
Yellow	Pink	Yellow	White
Pink			

- **6)** Which color rose was there the least of?
- 7) Were there less White roses or Yellow roses?
- 8) Organize the list of rose colors into a chart.

Yellow	White	Pink

- 9) Which color rose was there the most of?
- **10**) Were there more Yellow roses or White roses?

- 1. \_\_\_\_\_ \_\_\_\_
- 2
- 3. \_\_\_\_\_
- 4. \_\_\_\_\_
- 5. \_\_\_\_\_
- 6. \_\_\_\_\_
- 7. \_\_\_\_\_
- 8. \_\_\_\_\_
- 9. \_\_\_\_\_
- 10. \_\_\_\_\_



### The list below shows the number of different drinks a grocery store sold in a day.

Punch	Water	Soda	Punch
Punch	Punch	Water	Punch
Water	Punch	Water	

1) Organize the list of drinks sold into a chart.

Punch	Soda	Water
6	1	4

- 2) Did they sell more Punch or more Soda?
- 3) Which drink sold the least?
- 4) Which drink sold the most?
- 5) Did they sell less Soda or less Punch?

#### The list below shows the different color roses in a garden.

Pink	Yellow	White	White
Yellow	Pink	Yellow	Yellow
Yellow	Pink	Yellow	White
Pink			


- **6)** Which color rose was there the least of?
- 7) Were there less White roses or Yellow roses?
- 8) Organize the list of rose colors into a chart.

Yellow	White	Pink
6	3	4

- 9) Which color rose was there the most of?
- **10)** Were there more Yellow roses or White roses?

# Antworten

- 6 1 4
- 2 Punch
- Soda
- 4. Punch
- 5. **Soda**
- 6. White
- White
- 8 6 3 4
- o Yellow
- Yellow



The list below shows the different items students brought to a party.

	9010 11 8110	*** ****	
Food	Food	Food	Food
Food	Food	Food	Plates
Plates	Drinks	Plates	

- 1) Did more students bring Drinks or Food?
- 2) Did less students bring Food or Drinks?
- 3) Which item did the least students bring?
- 4) Which item did the most students bring?
- 5) Organize the list of items into a chart.

Drinks	Food	Plates

The list below shows the different types of pizzas sold in a day.

Cheese	Ham	Cheese	Cheese
Sausage	Sausage		

- **6)** Which pizza type sold the most?
- 7) Which pizza type sold the least?
- 8) Were less Cheese pizzas sold or Ham pizzas?
- 9) Were more Ham pizzas sold or Cheese pizzas?

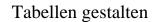
www.CommonCoreSheets.de

**10)** Organize the list of pizzas sold into a chart.

Ham	Cheese	Sausage

A	n	t	W	0	r	t	e	n

- 1. \_\_\_\_\_
- 2
- 3. \_\_\_\_\_
- 4. \_\_\_\_\_
- 5. \_\_\_\_\_
- 6. \_\_\_\_\_
- 7. \_\_\_\_\_
- 8. \_\_\_\_\_
- 9. \_\_\_\_\_
- 10. \_\_\_\_\_





The list below shows the different items students brought to a party.

Food	Food	Food	Food
Food	Food	Food	Plates
Plates	Drinks	Plates	

- 1) Did more students bring Drinks or Food?
- 2) Did less students bring Food or Drinks?
- 3) Which item did the least students bring?
- 4) Which item did the most students bring?
- 5) Organize the list of items into a chart.

Drinks	Food	Plates
1	7	3

The list below shows the different types of pizzas sold in a day.

Cheese	Ham	Cheese	Cheese
Sausage	Sausage		

- **6)** Which pizza type sold the most?
- 7) Which pizza type sold the least?
- 8) Were less Cheese pizzas sold or Ham pizzas?
- 9) Were more Ham pizzas sold or Cheese pizzas?
- **10**) Organize the list of pizzas sold into a chart.

Ham	Cheese	Sausage
1	3	2

- Food
- **Drinks**
- **Drinks**
- Food
- 5. **1 7 3**
- 6 Cheese
- Ham
- Mam
- **Cheese**
- 10. 1 3 2



### The list below shows the different items students brought to a party.

Drinks	Drinks	Drinks	Drinks
Plates	Drinks	Plates	Food
Drinks	Food	Food	Food
Drinks	Food		

- 1) Which item did the most students bring?
- Organize the list of items into a chart.

Drinks	Food	Plates

- Did less students bring Food or Drinks?
- Which item did the least students bring?
- 5) Did more students bring Drinks or Food?

# The list below shows the different types of pizzas sold in a day.

Pepperoni	Cheese	Sausage	Sausage
Pepperoni	Pepperoni	Pepperoni	Sausage
Pepperoni	Pepperoni	Sausage	Sausage

6) Organize the list of pizzas sold into a chart.

Pepperoni	Cheese	Sausage

- 7) Were less Cheese pizzas sold or Pepperoni pizzas?
- Which pizza type sold the most?
- 9) Which pizza type sold the least?
- **10**) Were more Pepperoni pizzas sold or Cheese pizzas?



The list below shows the different items students brought to a party.

The list below shows the different feet			
Drinks	Drinks	Drinks	Drinks
Plates	Drinks	Plates	Food
Drinks	Food	Food	Food
Drinks	Food		

- 1) Which item did the most students bring?
- 2) Organize the list of items into a chart.

Drinks	Food	Plates
7	5	2

- 3) Did less students bring Food or Drinks?
- 4) Which item did the least students bring?
- 5) Did more students bring Drinks or Food?

# The list below shows the different types of pizzas sold in a day.

Pepperoni	Cheese	Sausage	Sausage
Pepperoni	Pepperoni	Pepperoni	Sausage
Pepperoni	Pepperoni	Sausage	Sausage

6) Organize the list of pizzas sold into a chart.

Pepperoni	Cheese	Sausage
6	1	5

- 7) Were less Cheese pizzas sold or Pepperoni pizzas?
- 8) Which pizza type sold the most?
- 9) Which pizza type sold the least?
- **10**) Were more Pepperoni pizzas sold or Cheese pizzas?



### The list below shows the different color roses in a garden.

Pink	Yellow	White	Pink
White	White	White	Pink
White	Pink	Yellow	Yellow

1) Organize the list of rose colors into a chart.

Yellow	White	Pink

- 2) Were there more Yellow roses or White roses?
- 3) Which color rose was there the most of?
- 4) Were there less White roses or Yellow roses?
- 5) Which color rose was there the least of?

#### The list below shows the different pets in a pet store.

Dog	Cat	Fish	Fish
Fish	Fish	Dog	Fish
Cat	Fish	Cat	Fish

- 6) Which pet was there the least of?
- 7) Organize the list of pets into a chart.

Cat	Dog	Fish

- 8) Were there more Cat or Dog?
- **9**) Were there less Dog or Cat?
- **10**) Which pet was there the most of?

- 1. \_\_\_\_\_
- 2
- 3.
- 4. \_\_\_\_\_
- 5. \_\_\_\_\_
- 6. \_\_\_\_\_
- 7. \_\_\_\_\_
- 8. \_\_\_\_\_
- 9. \_\_\_\_\_
- 10. \_\_\_\_\_



### The list below shows the different color roses in a garden.

Pink	Yellow	White	Pink
White	White	White	Pink
White	Pink	Yellow	Yellow

1) Organize the list of rose colors into a chart.

Yellow	White	Pink
3	5	4

- 2) Were there more Yellow roses or White roses?
- 3) Which color rose was there the most of?
- 4) Were there less White roses or Yellow roses?
- 5) Which color rose was there the least of?

#### The list below shows the different pets in a pet store.

Dog	Cat	Fish	Fish
Fish	Fish	Dog	Fish
Cat	Fish	Cat	Fish

- 6) Which pet was there the least of?
- 7) Organize the list of pets into a chart.

Cat	Dog	Fish
3	2	7

- 8) Were there more Cat or Dog?
- **9**) Were there less Dog or Cat?
- **10)** Which pet was there the most of?

# Antworten

- white
  - White
- 4. Yellow
- 5. Yellow
- 6. **Dog**
- 7. <u>3</u> <u>2</u> <u>7</u>
- Cat
- Dog .
- o Fish



The list below shows the different types of pizzas sold in a day.

Cheese	Sausage	Cheese	Cheese
Ham	Cheese	Ham	Ham
Cheese	Ham	Cheese	Ham

- 1) Which pizza type sold the least?
- 2) Were more Ham pizzas sold or Cheese pizzas?
- 3) Which pizza type sold the most?
- 4) Were less Cheese pizzas sold or Ham pizzas?
- 5) Organize the list of pizzas sold into a chart.

Ham	Cheese	Sausage

The list below shows the number of different drinks a grocery store sold in a day.

Milk	Milk	Punch	Soda
Punch	Milk	Soda	Soda
Soda	Milk	Milk	

- 6) Which drink sold the least?
- 7) Did they sell more Punch or more Soda?
- 8) Organize the list of drinks sold into a chart.

Punch		Soda	Milk	
Г				

- 9) Which drink sold the most?
- **10**) Did they sell less Soda or less Punch?

A	n	t	w	Ո	r	t	6	n
$\boldsymbol{\Box}$	11	ι	W	v	ı	ι	C	ш

- 1. \_\_\_\_\_
- 2
- 3. \_\_\_\_\_
- 4. \_\_\_\_\_
- 5. \_\_\_\_\_
- 6. \_\_\_\_\_
- 7. \_\_\_\_\_
- 8. \_\_\_\_\_ \_\_\_
- 9. \_\_\_\_\_
- 10. \_\_\_\_\_



# The list below shows the different types of pizzas sold in a day.

			· · ·
Cheese	Sausage	Cheese	Cheese
Ham	Cheese	Ham	Ham
Cheese	Ham	Cheese	Ham

- Which pizza type sold the least?
- 2) Were more Ham pizzas sold or Cheese pizzas?
- Which pizza type sold the most?
- Were less Cheese pizzas sold or Ham pizzas?
- Organize the list of pizzas sold into a chart.

Ham	Cheese	Sausage
5	6	1

# The list below shows the number of different drinks a grocery store sold in a day.

Milk	Milk	Punch	Soda
Punch	Milk	Soda	Soda
Soda	Milk	Milk	

- Which drink sold the least?
- 7) Did they sell more Punch or more Soda?
- Organize the list of drinks sold into a chart.

Punch	Soda	Milk
2	4	5

- Which drink sold the most?
- Did they sell less Soda or less Punch?

# **Antworten**

Sausage

Cheese

Cheese

Ham

**Punch** 

Soda

Milk

**Punch** 

1-10 90 80

60